

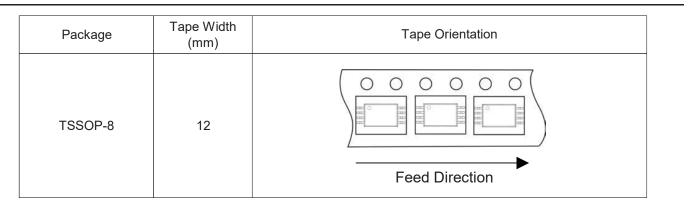
Packing Quantity

Package	Tape Width	Reel Size	Reel	BOX	Carton
	(mm)	(inch)	Quantity	Quantity	Quantity
TSSOP-8	12	13	5000	10K	50K

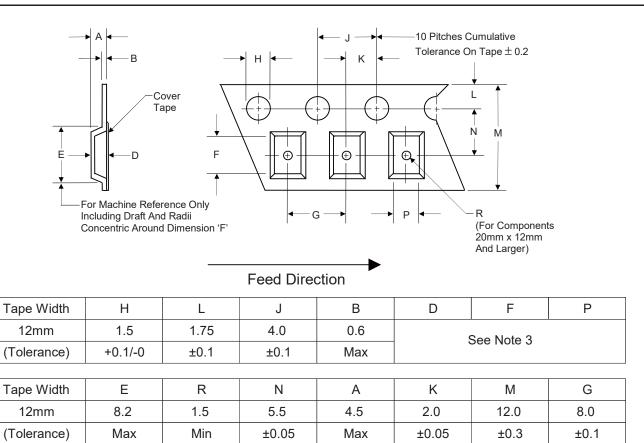
Note 1: These are minimum package quantities only. Minimum orders will differ. Contact the factory for more information on minimum order quantities.

Note 2: MCC Tape&reel products meets EIA-481 REV D specification.

Device Tape Orientation



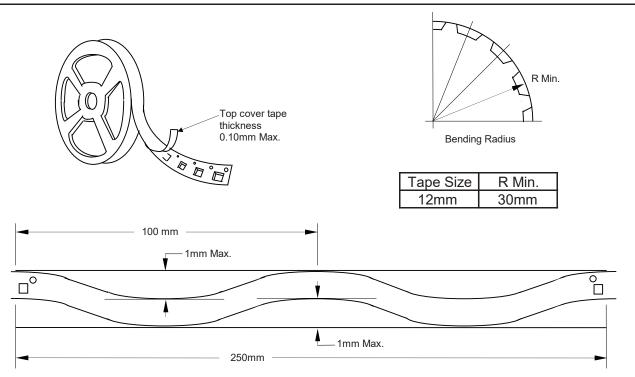
Embossed Carrier Tape Specifications



Note 3: D,E,F are determined by constant size. The clearance between the part and the tape cavity must be within 0.05mm min. to 0.65mm max. for 12mm tape.

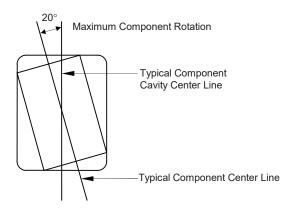


Embossed Carrier Tape Specifications

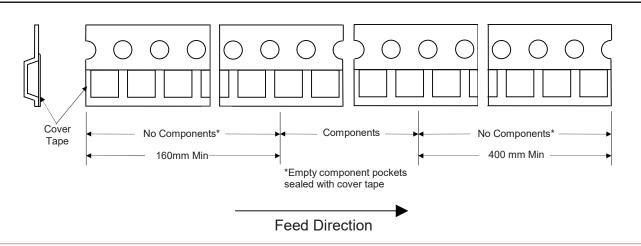


Camber (Top View)

Allowable camber to be 1mm/100mm non-accumulative over 250mm

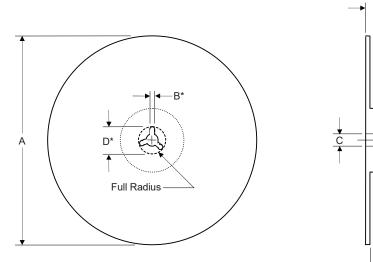


Start and Finish Specification





Surface Mount Reel Specifictions



G (measured at hub)


Т

* Drive spoke dimensions optional. If drive spoke is used then asterisked dimensions apply.

Tape Width	А	В	С	D	Ν	G	Т
12mm	330	1.5	13.0	20.2	55	12.4	18.4
(Tolerance)	±2.0	Min	±0.2	Min	Min	+2.0	Max

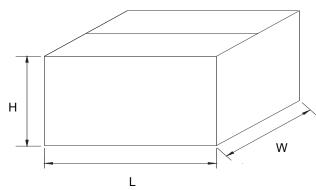
Dimensions

Inbox Size



DescriptionDimensionSpecification(mm typical)LengthL370WidthW340HeightH55

Carton Size



Description	Dimension	Specification(mm typical)		
Length	L	385		
Width	W	365		
Height	Н	315		