


Mechanical Data

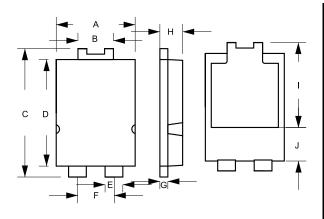
Package 3D Photo

- Surface Mount Package
- Weight: 0.0820 grams (Approximate)
- Moisture Sensitivity Level 1
- Halogen Free. "Green" Device (Note 1)
- Epoxy Meets UL 94 V-0 Flammability Rating
- Lead Free Finish/RoHS Compliant (Note2) ("P" Suffix Designates RoHS Compliant. See Ordering Information)





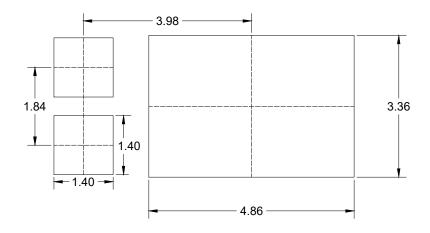
Package Outline Dimensions



DIMENSIONS						
DIM	INC	HES	М	M	NOTE	
DIIVI	MIN	MAX	MIN	MAX	NOIL	
Α	0.154	0.161	3.90	4.10		
В	0.067	0.075	1.70	1.90		
С	0.252	0.260	6.40	6.60		
D	0.209	0.217	5.30	5.50		
Е	0.031	0.039	0.80	1.00		
F	0.071	0.075	1.80	1.90		
G	0.014	0.018	0.35	0.45		
Н	0.043	0.047	1.10	1.20		
I	0.161	0.177	4.10	4.50		
J	0.059	0.075	1.50	1.90		

Suggested Solder Pad Layout





Notes:

- 1. The suggested land pattern dimensions have been provided for reference only.
- 2. For further information, please reference document IPC-7351A.



Packing Quantity

Package	Tape Width (mm)	Reel Size (inch)	Reel Quantity	BOX Quantity	Carton Quantity
TO-277	12	13	4000	8K	64K

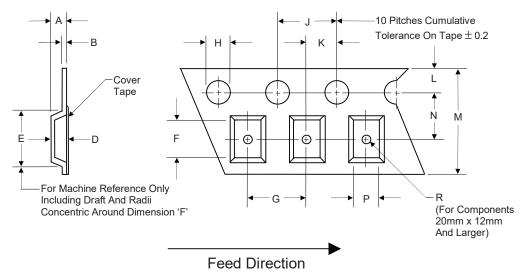
Note 1: These are minimum package quantities only. Minimum orders will differ. Contact the factory for more information on minimum order quantities.

Note 2: MCC Tape&reel products meets EIA-481 REV D specification.

Device Tape Orientation

Package	Tape Width (mm)	Tape Orientation
TO-277	12	Feed Direction

Embossed Carrier Tape Specifications



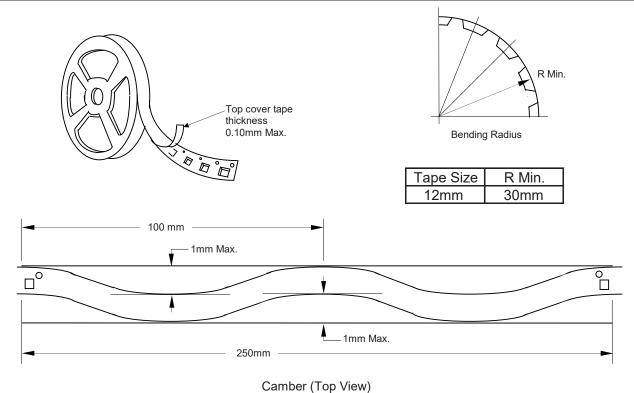
Tape Width	Н	L	J	В	D	F	Р
12mm	1.5	1.75	4.0	0.6		See Note 3	
(Tolerance)	+0.1/-0	±0.1	±0.1	Max	`	Dec Note 5	

Tape Width	E	R	N	Α	K	M	G
12mm	8.2	1.5	5.5	4.5	2.0	12.0	8.0
(Tolerance)	Max	Min	±0.05	Max	±0.05	±0.3	±0.1

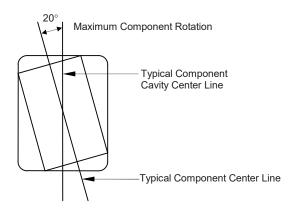
Note 3: D,E,F are determined by constant size. The clearance between the parrt and the tape cavity must be within 0.05mm min. to 0.65mm max. for 12mm tape.



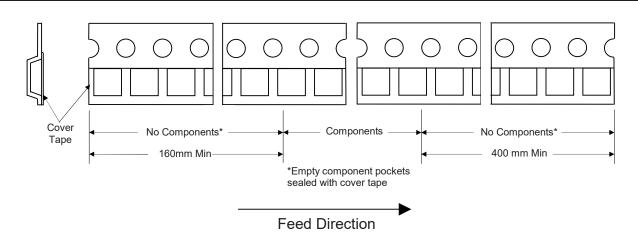
Embossed Carrier Tape Specifications



Allowable camber to be 1mm/100mm non-accumulative over 250mm

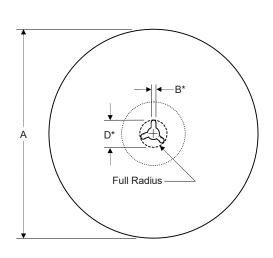


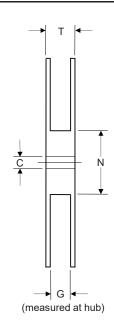
Start and Finish Specification





Surface Mount Reel Specifictions





* Drive spoke dimensions optional. If drive spoke is used then asterisked dimensions apply.

В	С	D	N	G	Т
1.5	13.0	20.2	55	12.4	18.4
Min	±0.2	Min	Min	+2.0	Max


Dimensions

Tape Width

(Tolerance)

12mm

Inbox Size



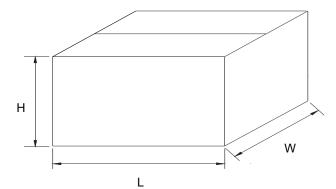
Α

330

±2.0

Description	Dimension	Specification(mm typical)
Length	L	340
Width	W	340
Height	Н	40

Carton Size



Description	Dimension	Specification(mm typical)
Length	L	360
Width	W	360
Height	Н	360