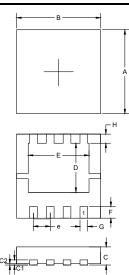


# **Mechanical Data**

- Surface Mount Package
- Weight: 0.0280 grams (Approximate)
- Moisture Sensitivity Level 1
- Halogen Free. "Green" Device (Note 1)
- Epoxy Meets UL 94 V-0 Flammability Rating
- Lead Free Finish/RoHS Compliant (<sup>Note2</sup>) ("P" Suffix Designates RoHS Compliant. See Ordering Information)

Note:1. free "Green" products are defined as those which contain <900ppm bromine, <900ppm chlorine (<1500ppm total Br + Cl) and <1000ppm antimony compounds. 2. High Temperature Solder Exemption Applied, see EU Directive Annex 7a.

#### **Package Outline Dimensions**

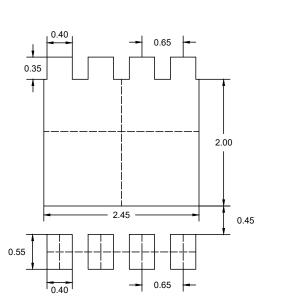


DIMENSIONS					
DIM	INCHES		M	М	NOTE
	MIN	MAX	MIN	MAX	NOTE
А	0.126	0.130	3.20	3.30	
В	0.126	0.130	3.20	3.30	
С	0.030	0.033	0.75	0.85	
C1	0.007	0.009	0.18	0.22	
C2		0.002		0.05	
D	0.071	0.079	1.80	2.00	
Е	0.087	0.098	2.20	2.50	
F	0.016	0.020	0.40	0.50	
G	0.010	0.014	0.25	0.35	
Н	0.012	0.016	0.30	0.40	
е	0.024	0.028	0.60	0.70	

Unit:mm

Package 3D Photo

# Suggested Solder Pad Layout



#### Notes:

1. The suggested land pattern dimensions have been provided for reference only. 2. For further information, please reference document IPC-7351A.





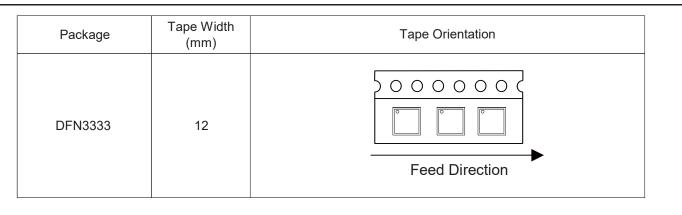
# **Packing Quantity**

Package	Tape Width	Reel Size	Reel	BOX	Carton
	(mm)	(inch)	Quantity	Quantity	Quantity
DFN3333	12	13	5000	10K	50K

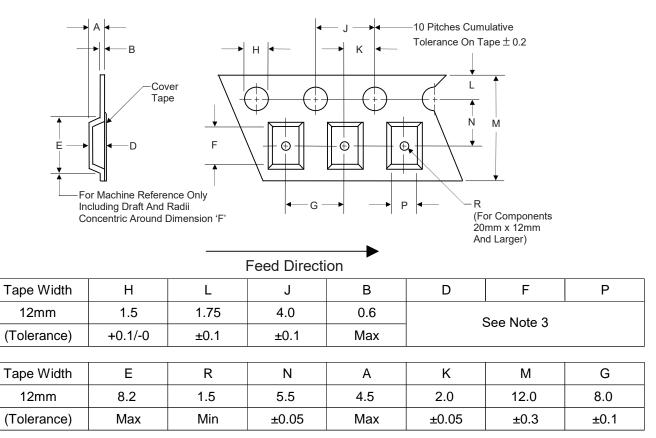
Note 1: These are minimum package quantities only. Minimum orders will differ. Contact the factory for more information on minimum order quantities.

Note 2: MCC Tape&reel products meets EIA-481 REV D specification.

# **Device Tape Orientation**



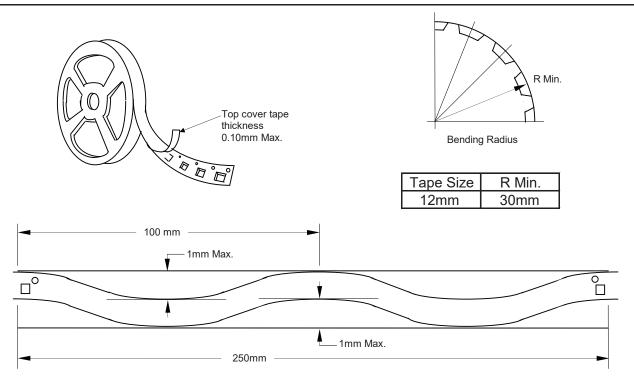
# **Embossed Carrier Tape Specifications**



Note 3: D,E,F are determined by constant size. The clearance between the part and the tape cavity must be within 0.05mm min. to 0.65mm max. for 12mm tape.

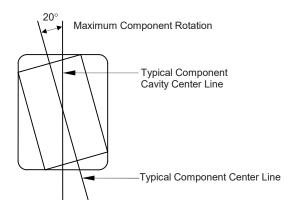


# **Embossed Carrier Tape Specifications**

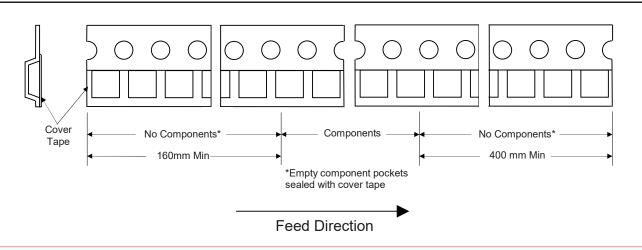


Camber (Top View)

Allowable camber to be 1mm/100mm non-accumulative over 250mm

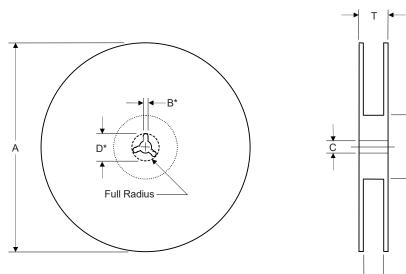


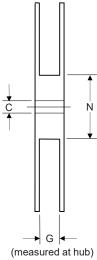
# **Start and Finish Specification**





# **Surface Mount Reel Specifictions**






\* Drive spoke dimensions optional. If drive spoke is used then asterisked dimensions . apply.

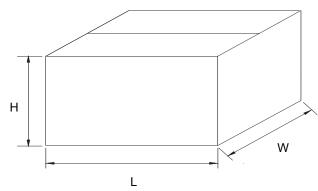
Tape Width	А	В	С	D	Ν	G	Т
12mm	330	1.5	13.0	20.2	55	12.4	18.4
(Tolerance)	±2.0	Min	±0.2	Min	Min	+2.0	Max

# Dimensions

### **Inbox Size**



# **Carton Size**



Description	Dimension	Specification(mm typical)		
Length	L	370		
Width	W	340		
Height	Н	55		

Description	Dimension	Specification(mm typical)		
Length	L	385		
Width	W	365		
Height	Н	315		